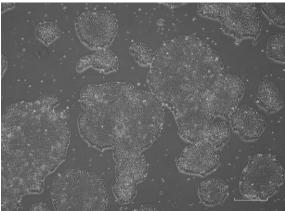
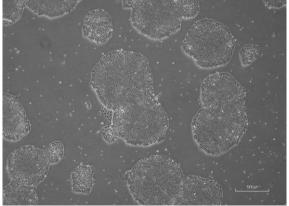
## [cira-jk-0069] Morphology of iPSC colonies

cira-jk-0069-A: passage-3



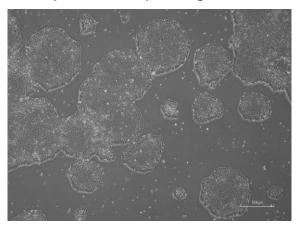
cira-jk-0069-C: passage-3



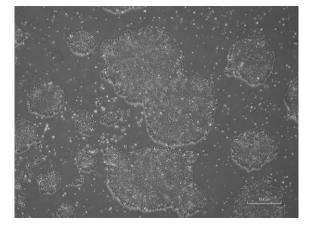


cira-jk-0069-D: passage-3

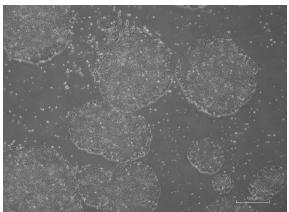
cira-jk-0069-B: passage-3




cira-jk-0069-E: passage-3



cira-jk-0069-F: passage-3



( All images were captured at 4x magnification )



This project was supported by AMED, Japan Agency for Medical Research as a research program of "Construction of comprehensive iPSC library on Japanese healthy donors".